

INTECH EUROPEAN CORE FUND

A2 EUR ISIN IE00B613V626

Investment objective

The Fund aims to provide capital growth over the long term. Performance target: To outperform the MSCI Europe Index by at least 2.75% per annum, before the deduction of charges, over any 5 year period.

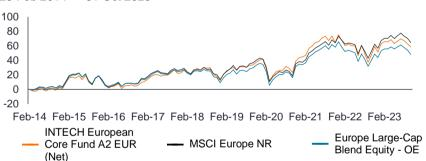
For the fund's investment policy, refer to the Additional fund information on page 3. Past performance does not predict future returns.

Performance (%)

	Cumulative				Annualised			
Returns	1 Month	3 Month	YTD	1 Year	3 Year	5 Year	10 Year	Since inception (28/02/14)
A2 EUR (Net)	-2.46	-6.48	4.89	8.03	8.78	5.55	_	4.90
Index	-3.57	-7.40	4.94	8.22	11.51	6.29	_	5.28
Sector	-3.75	-7.98	3.14	6.20	8.50	4.77	_	4.18
A2 EUR (Gross)	_	_	_	_	_	7.39	_	6.72
Target	_	_	_	_	_	9.21	_	8.18

Cumulative growth - EUR

28 Feb 2014 — 31 Oct 2023



Calendar year	YTD at Q3 2023	2022	2021	2020	2019	2018	2017	2016	2015	2014 from 28 Feb
A2 EUR (Net)	7.53	-13.73	22.21	2.06	25.18	-8.47	12.15	-3.86	13.00	0.80
Index	8.83	-9.49	25.13	-3.32	26.05	-10.57	10.24	2.58	8.22	3.81
Sector	7.16	-13.14	22.99	-0.91	24.51	-12.72	10.06	-0.24	11.12	2.61

Performance is on a net of fees basis, with gross income reinvested. Source: at 31/10/23. © 2023 Morningstar, Inc. All rights reserved. The information contained herein: (1) is proprietary to Morningstar and/or its content providers; (2) may not be copied or distributed; and (3) is not warranted to be accurate, complete, or timely. Neither Morningstar nor its content providers are responsible for any damages or losses arising from any use of this information. Past performance does not predict future returns. Performance/performance target related data will display only where relevant to the share class inception date and annualised target time period. The value of an investment and the income from it can fall as well as rise and you may not get back the amount originally invested. Source for target returns (where applicable) - Janus Henderson Investors.

Fund details

Inception date	31 January 2014
Total net assets	61.57m
Asset class	Equities
Domicile	Ireland
Structure	Irish Investment Company
Base currency	EUR
Index	MSCI Europe Index SM
Morningstar sector	Europe Large-Cap Blend
morningstar sector	Equity

Share class information

Inception date	28 February 2014
Distribution type	Accumulation
Currency	EUR
Minimum initial investment	2,500

Portfolio management

Adrian Banner, Ph.D.	Manager since 2014
Ryan Stever, Ph.D.	Manager since 2023
Joseph Runnels, CFA	Manager since 2014

Characteristics

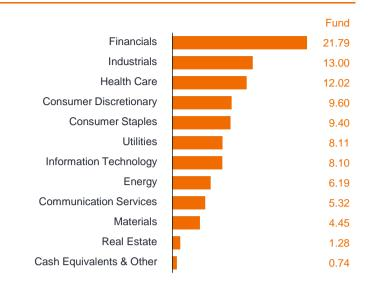
Number of holdings: Equity issues	187
Annual turnover (1yr trailing)	78.84%
Weighted average market cap	60.00bn
Price-to-book ratio	1.55
Price-to-earnings ratio	10.61

Risk statistics (3 years)	Fund	Index
Beta	1.10	_
Standard deviation	17.39	15.43
Sharpe ratio	0.46	0.70

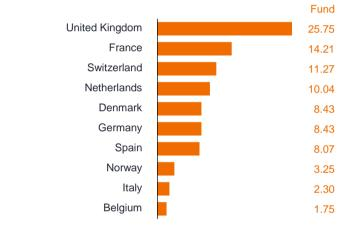
Top holdings (%)	Fund
Ashtead Group PLC	_
ASML Holding NV	_
AXA SA	_
Banco Bilbao Vizcaya Argentaria SA	_
Bayer AG	_
Diageo PLC	_
HSBC Holdings PLC	_
ING Groep NV	_
Novo Nordisk A/S	_
Swiss Re AG	_
Total	24.91

Market capitalisation of equity holdings (%)	Fund
25B to 100B (EUR)	37.50
100B to 500B (EUR)	19.36
Under 25B (EUR)	42.40

Sector allocation (%)



Top countries (%)



Codes

ISIN	IE00B613V626
Cusip	G5S1EE245
SEDOL	B613V62
WKN	A1XEXX
Valoren	23812226

Fees & charges (%)

Annual management charge (AMC)	1.00
Ongoing charge (OCF)	1.73

All ongoing charges stated are as per latest published report and accounts.

Fund charges will impact the value of your investment. In particular, the ongoing charges applicable to each fund will dilute investment performance, particularly over time. For further explanation of charges please visit our Fund Charges page at <u>www.janushenderson.com</u>.

Under some circumstances initial charges may apply. Please refer to the Prospectus for more details.

Additional fund information

Tax assumptions and reliefs depend upon an investor's particular circumstances and may be subject to change. Please note: due to rounding the figures in the holdings breakdowns may not add up to 100%. This is an Irish Investment Company regulated by the Central Bank of Ireland. Note that any differences among portfolio securities currencies, share class currencies and costs to be paid or represented in currencies other than your home currency will expose you to currency risk. Costs and returns may increase or decrease as a result of currency and exchange rate fluctuations. To obtain our prospectus and any additional information please visit our website on: www.janushenderson.com. A short-term trading fee may be applied upon exiting the fund as per the prospectus. Investment into the fund will acquire units/shares of the fund itself and not the underlying assets owned by the fund. Cash balances and exposures are based on settled and unsettled trades as at the reporting date.

Investment policy

The Fund invests at least 80% of its assets in shares (equities) and equity-related securities of companies, which at the time of purchase are at least equal in size to a company included in the MSCI Europe NR Index, in any industry, in Europe (including UK). The Fund may also invest in other assets including cash and money market instruments. The Fund is actively managed with reference to the MSCI Europe NR Index, which is broadly representative of the companies in which it may invest, as this forms the basis of the Fund's performance target. The investment manager has a mathematical approach to investing which controls the extent to which the portfolio may differ from the index.

Investment strategy

The investment manager has a mathematical investment process that attempts to build a portfolio in a more efficient combination than the index. The portfolio consists of constituents of the index weighted differently than the index, the process focuses on companies that demonstrate more volatility than the index. The process won't prevent under performance but aims to have an equal or lower amount of risk relative to the index.

Fund specific risks

When the Fund, or a share/unit class, seeks to mitigate exchange rate movements of a currency relative to the base currency (hedge), the hedging strategy itself may positively or negatively impact the value of the Fund due to differences in short-term interest rates between the currencies. The Fund could lose money if a counterparty with which the Fund trades becomes unwilling or unable to meet its obligations, or as a result of failure or delay in operational processes or the failure of a third party provider. Shares/Units can lose value rapidly, and typically involve higher risks than bonds or money market instruments. The value of your investment may fall as a result. If a Fund has a high exposure to a particular country or geographical region it carries a higher level of risk than a Fund which is more broadly diversified. If the Fund holds assets in currencies other than the base currency of the Fund, or you invest in a share/unit class of a different currency to the Fund (unless hedged, i.e. mitigated by taking an offsetting position in a related security), the value of your investment may be impacted by changes in exchange rates. Securities within the Fund could become hard to value or to sell at a desired time and price, especially in extreme market conditions when asset prices may be falling, increasing the risk of investment losses. The Fund uses mathematical formulae to select investments. There is a risk that the processes used to invest in shares with higher volatility and low price-correlation may not achieve positive returns or outperform. Some or all of the ongoing charges may be taken from capital, which may erode capital or reduce potential for capital growth. The Fund involves a high level of buying and selling activity and as such will incur a higher level of transaction costs than a fund that trades less frequently. These transaction costs are in addition to the Fund's Ongoing Charges.

Source for fund ratings/awards

Overall Morningstar Rating™ is shown for Janus Henderson share classes achieving a rating of 4 or 5.

Glossary

Beta

Beta measures how a fund or security moves in relationship to the overall market. A market has a beta of 1. If the fund/security's beta is more than 1, it moves more than the market, while a beta lower than 1 means it moves to a lesser extent than the market. A negative beta could mean the fund/security moves in the opposite direction to the market.

Price-to-book (P/B) ratio

A financial ratio used to value a company's shares. It is calculated by dividing a company's market value (share price) by the book value of its equity (value of the company's assets on its balance sheet). A P/B value <1 can indicate a potentially undervalued company or a declining business. The higher the P/B ratio, the higher the premium the market is willing to pay for the company above the book (balance sheet) value of its assets.

Price-to-earnings (P/E) ratio

A popular ratio used to value a company's shares, compared to other stocks, or a benchmark index. It is calculated by dividing the current share price by its earnings per share.

Sharpe ratio

This measures a portfolio's risk-adjusted performance. A high Sharpe ratio indicates a better risk-adjusted return. The ratio is designed to measure how far a portfolio's return can be attributed to fund manager skill as opposed to excessive risk taking.

Standard deviation

A statistic that measures the variation or dispersion of a set of values/data. A low standard deviation shows the values tend to be close to the mean while a high standard deviation indicates the values are more spread out. In terms of valuing investments, standard deviation can provide a gauge of the historical volatility of an investment.

Weighted average market cap

The average market capitalisation of a holding, weighted by the size of that position in a portfolio or index.

FOR MORE INFORMATION PLEASE VISIT JANUSHENDERSON.COM



ESG integration is the practice of incorporating material environmental, social and governance (ESG) information or insights in a non-binding manner alongside traditional measures into the investment decision process to improve long term financial outcomes of portfolios. This product does not pursue a sustainable investment strategy or have a sustainable investment objective or otherwise take ESG factors into account in a binding manner. ESG related research is one of many factors considered within the investment process and in this material we seek to show why it is financially relevant. For Qualified investors, institutional, wholesale client use only. Outside of Switzerland, this document is for Institutional/sophisticated investors / accredited investors qualified distributors use only. Issued in: (a) Europe by Janus Henderson Investors International Limited ("JHIIL"), authorised and regulated in the U.K by the Financial Conduct Authority, Janus Henderson Investors Europe S.A. (reg no. B22848) is incorporated and registered in Luxembourg with registered office at 2 Rue de Bitbourg, L-1273 Luxembourg and authorised by the Commission de Surveillance du Secteur Financier and (b) Dubai by JHIIL authorised and regulated by the Dubai Financial Services Authority as a Representative Office. JHIIL acts as lead investment adviser to Janus Henderson Capital Funds plc (JHCF). Janus Henderson Investors UK Limited, Kapstream Capital pty Limited will act as sub-adviser to JHIIL. JHCF is a UCITS established under Irish law, with segregated liability between funds. Investors are warned that they should only make their investments based on the most recent Prospectus which

contains information about fees, expenses and risks, which is available from all distributors and paying/facilities agents, it should be read carefully. This is a marketing communication. Please refer to the prospectus of the UCITS and to the KID before making any final investment decisions. For sustainability related aspects please access Janushenderson.com. The Prospectus and KID are also available from www.ianushenderson.com Portfolio Holdings are subject to change without notice. An investment in the fund may not be suitable for all investors and is not available to all investors in all jurisdictions; it is not available to US persons. This document is not for use in any country or with any individuals who are not eligible to invest in this Fund. With effect from 1 January 2023, the Key Investor Information document (KIID) changed to the Key Information Document (KID), except in the UK where investors should continue to refer to the KIID. JHCF is not regulated by the Financial Conduct Authority and the protections available under the Financial Services Compensation Scheme and the Financial Ombudsman Service will not be available in connection with an investment. Past performance does not predict future returns. The rate of return may vary and the principal value of an investment will fluctuate due to market and foreign exchange movements. Shares, if redeemed, may be worth more or less than their original cost. This document is provided for information purposes only and is not an invitation to purchase any JHCF Funds. Janus Henderson Group plc and its subsidiaries are not responsible for any unlawful distribution of this document to any third parties, in whole or in part, or for information reconstructed from this presentation and do not guarantee that the information supplied is accurate, complete, or timely, or make any warranties with regards to the results obtained from its use. The performance data does not take into account the commissions and costs incurred on the issue and the redemption of shares. This communication does not constitute an offer or a recommendation to sell or purchase any investment. Its custodian is JP Morgan Bank (Ireland) Plc. The last share prices can be found on www.fundinfo.com. Copies of the Fund's prospectus, Key Information Document, articles of incorporation, annual and semi-annual reports are available in English and other local languages as required from www.janushenderson.com. These documents can also be obtained free of cost from the local offices of Janus Henderson Investors: 201 Bishopsgate, London, EC2M 3AE for UK. The summary of Investors Rights is available in English from https://www.janushenderson.com/summary-ofinvestors-rights-english. Janus Henderson Investors Europe S.A.may decide to terminate the marketing arrangements of this Collective Investment Scheme in accordance with the appropriate regulation. Not for onward distribution. We may record telephone calls for our mutual protection, to improve customer service and for regulatory record keeping purposes. Janus Henderson and Knowledge Shared are trademarks of Janus Henderson Group plc or one of its subsidiaries. © Janus Henderson Group plc.