

# HORIZON EUROLAND FUND

### H2 HCHF ISIN LU1293640501

# Investment objective

The Fund aims to provide capital growth over the long term. Performance target: To outperform the MSCI EMU Net Return EUR Index, after the deduction of charges, over any 5 year period. For the fund's investment policy, refer to the Additional fund information on page 3.

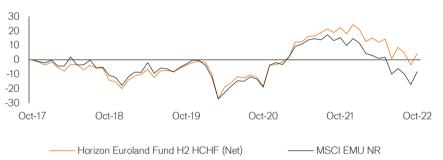
Past performance does not predict future returns.

# Performance (%)

|               | Cumulative |            |        | Annualised |       |           |            |                                  |
|---------------|------------|------------|--------|------------|-------|-----------|------------|----------------------------------|
| Returns       | -          | 3<br>Month |        | 1<br>Year  |       | 5<br>Year | 10<br>Year | Since<br>inception<br>(07/08/15) |
| H2 HCHF (Net) | 8.27       | -3.91      | -16.04 | -14.58     | 2.71  | 0.87      | _          | 2.50                             |
| Index         | 10.69      | -2.21      | -20.01 | -20.46     | -1.87 | -1.70     | _          | 1.37                             |

# Cumulative growth - CHF

31 Oct 2017 — 31 Oct 2022



| 12 month rolling | Sep 2021-<br>Sep 2022 | Sep 2020-<br>Sep 2021 | Sep 2019-<br>Sep 2020 | Sep 2018-<br>Sep 2019 | Sep 2017-<br>Sep 2018 |
|------------------|-----------------------|-----------------------|-----------------------|-----------------------|-----------------------|
| H2 HCHF (Net)    | -18.86                | 35.27                 | -6.50                 | -0.27                 | -3.23                 |
| Index            | -26.83                | 30.81                 | -8.59                 | -0.13                 | -1.33                 |

Performance is on a net of fees basis, with gross income reinvested. Source: at 31/10/22. © 2022 Morningstar, Inc. All rights reserved. The information contained herein: (1) is proprietary to Morningstar; (2) may not be copied or distributed; and (3) is not warranted to be accurate, complete, or timely. Neither Morningstar nor its content providers are responsible for any damages or losses arising from any use of this information. Past performance is no guarantee of future results. Performance/performance target related data will display only where relevant to the share class inception date and annualised target time period. The value of an investment and the income from it can fall as well as rise and you may not get back the amount originally invested. Source for target returns (where applicable) - Janus Henderson Investors. The H2 HCHF share class was launched on 3 November 2015. Performance prior to that date is past performance based on the A2 HCHF share class of the same fund, which has a different fee structure.

# **Fund details**

| Inception date     | 01 July 1984                     |
|--------------------|----------------------------------|
| Total net assets   | 931.68m                          |
| Asset class        | Equities                         |
| Domicile           | Luxembourg                       |
| Structure          | SICAV                            |
| Base currency      | EUR                              |
| Index              | MSCI EMU Net Return<br>EUR Index |
| Morningstar sector | Eurozone Large-Cap Equity        |
| SFDR category      | Article 8                        |
|                    |                                  |

In accordance with the Sustainable Finance Disclosure Regulation, the Fund is classified as Article 8 and promotes, among other characteristics, environmental and social characteristics.

# Share class information

| Inception date             | 03 November 2015 |
|----------------------------|------------------|
| Distribution type          | Accumulation Net |
| Historic yield             | 2.50%            |
| Currency                   | CHF              |
| Minimum initial investment | 7,500            |

The Historic Yield does not include any preliminary charge and investors may be subject to tax on their distributions.

# Portfolio management

Nick Sheridan Manager since 2012

Marketing communication Page 1 / 4

#### Characteristics

| Number of holdings: Equity issues | 50      |
|-----------------------------------|---------|
| Active share                      | 72.90%  |
| Weighted average market cap       | 35.05bn |
| Price-to-book ratio               | 1.27    |
| Price-to-earnings ratio           | 8.33    |

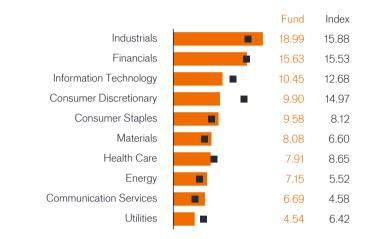
| Risk statistics (3 years) | Fund  | Index |
|---------------------------|-------|-------|
| Beta                      | 1.00  | 1.00  |
| Standard deviation        | 23.30 | 22.31 |
| Sharpe ratio              | 0.14  | -0.06 |

| Top holdings (%)           | Fund  |
|----------------------------|-------|
| Sanofi                     | 5.05  |
| Koninklijke Ahold Delhaize | 4.95  |
| Totalenergies              | 4.75  |
| Porsche Automobil          | 4.39  |
| Deutsche Telekom           | 3.48  |
| Deutsche Post              | 3.37  |
| Asm International          | 3.33  |
| Stmicroelectronics         | 3.29  |
| Publicis Groupe            | 3.21  |
| Relx                       | 3.12  |
| Total                      | 38.94 |

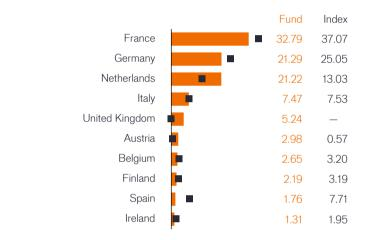
References made to individual securities should not constitute or form part of any offer or solicitation to issue, securities mentioned in the report.

| Market capitalisation of equity holdings (%) | Fund  | Index |
|--|-------|-------|
| >€20bn                                       | 56.40 | 76.47 |
| €10bn-20bn                                   | 22.16 | 14.13 |
| €5bn-10bn                                    | 15.88 | 8.18  |
| <€5bn  | 4.47  | 1.21  |

#### Top sectors (%)



#### Top countries (%)



#### Codes

| ISIN      | LU1293640501 |  |
|-----------|--------------|--|
| Bloomberg | HEEUH2C LX   |  |
| SEDOL     | BYRJGZ4      |  |
| WKN       | A1417S       |  |
| Valoren   | 30087509     |  |

#### Fees & charges (%)

| Annual management charge (AMC) | 0.60  |
|--------------------------------|---|
| Performance fee description    | 10% of any returns that, subject to a high water mark, the share class achieves above the index |
| Ongoing charge (OCF)           | 1.06  |

All ongoing charges stated are as per latest published report and accounts. Fund charges will impact the value of your investment. In particular, the ongoing charges applicable to each fund will dilute investment performance, particularly over time. For further explanation of charges please visit our Fund Charges page at www.janushenderson.com. Performance fees may be charged before the Fund's outperformance target is reached. Performance fees are charged separately as a way of rewarding the investment manager for superior returns or for outperforming specified targets. A Performance Fee is accrued where the NAV outperforms the relevant Hurdle NAV (subject to a High Water Mark). For further explanation of the performance fee calculation methodology please see the relevant prospectus, available at <a href="http://www.janushenderson.com">http://www.janushenderson.com</a>. Under some circumstances initial charges may apply. Please refer to the Prospectus for more details.

### Additional fund information

Tax assumptions and reliefs depend upon an investor's particular circumstances and may be subject to change. The performance data does not take account of the initial charge and Janus Henderson does not currently levy a redemption charge. Please note: due to rounding the figures in the holdings breakdowns may not add up to 100%. Investors should refer to the prospectus for full details on performance fee where a performance fee is applicable. This is a Luxembourg SICAV Fund, regulated by the Commission de Surveillance du Secteur Financier (CSSF). Note that any differences among portfolio securities currencies, share class currencies and costs to be paid or represented in currencies other than your home currency will expose you to currency risk. Costs and returns may increase or decrease as a result of currency and exchange rate fluctuations. To obtain our prospectus and any additional information please visit our website on: www.janushenderson.com. Investment into the fund will acquire units/shares of the fund itself and not the underlying assets owned by the fund.

#### Investment policy

The Fund invests at least 75% of its assets in shares (equities) and equity-related securities of companies, of any size, in any industry, in the Eurozone, Companies will be incorporated in or having their principal business activities in the Eurozone. The Fund may also invest in other assets including companies outside the Eurozone, cash and money market instruments. The investment manager may use derivatives (complex financial instruments) to reduce risk or to manage the Fund more efficiently. The Fund is actively managed with reference to the MSCI EMU Net Return EUR Index, which is broadly representative of the companies in which it may invest, as this forms the basis of the Fund's performance target and the level above which performance fees may be charged (if applicable). The investment manager has discretion to choose investments for the Fund with weightings different to the index or not in the index, but at times the Fund may hold investments similar to the index.

#### Investment strategy

The investment manager follows a disciplined investment process that sets aside sentiment in order to benefit from market mispricing. The investment process combines 'bottom-up' (company-level) analysis with a qualitative overview that helps the team to control risk while seeking to maximise performance. The process seeks to construct a portfolio of companies with established track records that are priced at a level that does not reflect their intrinsic value or future prospects.

### Fund specific risks

When the Fund, or a hedged share/unit class, seeks to mitigate exchange rate movements of a currency relative to the base currency, the hedging strategy itself may create a positive or negative impact to the value of the Fund due to differences in short-term interest rates between the currencies. The Fund could lose money if a counterparty with which the Fund trades becomes unwilling or unable to meet its obligations, or as a result of failure or delay in operational processes or the failure of a third party provider. Shares/Units can lose value rapidly, and typically involve higher risks than bonds or money market instruments. The value of your investment may fall as a result. If a Fund has a high exposure to a particular country or geographical region it carries a higher level of risk than a Fund which is more broadly diversified. The Fund may use derivatives with the aim of reducing risk or managing the portfolio more efficiently. However this introduces other risks, in particular, that a derivative counterparty may not meet its contractual obligations. If the Fund holds assets in currencies other than the base currency of the Fund or you invest in a share/unit class of a different currency to the Fund (unless 'hedged'), the value of your investment may be impacted by changes in exchange rates. Securities within the Fund could become hard to value or to sell at a desired time and price, especially in extreme market conditions when asset prices may be falling, increasing the risk of investment losses.

# Glossary

#### Active share

This measures how much a portfolio's holdings differ from its benchmark index. For example, a portfolio with an active share of 60% indicates that 60% of its holdings differ from its benchmark, while the remaining 40% mirror the benchmark.

Beta measures how a fund or security moves in relationship to the overall market. A market has a beta of 1. If the fund/security's beta is more than 1, it moves more than the market, while a beta lower than 1 means it moves to a lesser extent than the market. A negative beta could mean the fund/security moves in the opposite direction to the market.

#### Historic Yield

The Historic Yield reflects distributions declared over the past 12 months as a percentage of the mid-market share price, as at the date shown.

#### Price-to-book (P/B) ratio

A financial ratio used to value a company's shares. It is calculated by dividing a company's market value (share price) by the book value of its equity (value of the company's assets on its balance sheet). A P/B value <1 can indicate a potentially undervalued company or a declining business. The higher the P/B ratio, the higher the premium the market is willing to pay for the company above the book (balance sheet) value of its assets.

#### Price-to-earnings (P/E) ratio

A popular ratio used to value a company's shares, compared to other stocks, or a benchmark index. It is calculated by dividing the current share price by its earnings per share.

#### Sharpe ratio

This measures a portfolio's risk-adjusted performance. A high Sharpe ratio indicates a better risk-adjusted return. The ratio is designed to measure how far a portfolio's return can be attributed to fund manager skill as opposed to excessive risk taking.

#### Standard deviation

A statistic that measures the variation or dispersion of a set of values/data. A low standard deviation shows the values tend to be close to the mean while a high standard deviation indicates the values are more spread out. In terms of valuing investments, standard deviation can provide a gauge of the historical volatility of an investment.

#### Weighted average market cap

The average market capitalisation of a holding, weighted by the size of that position in a portfolio or index.

### FOR MORE INFORMATION PLEASE VISIT JANUSHENDERSON.COM



Any investment application will be made solely on the basis of the information contained in the Fund's prospectus (including all relevant covering documents), which will contain investment restrictions. This is a marketing communication and is intended as a summary only and potential investors must refer to the prospectus of the UCITS and to the KIID before investing. Information is provided on the Fund on the strict understanding that it is to - or for clients resident outside the USA. A copy of the Fund's prospectus and key investor information document can be obtained from Janus Henderson Investors UK Limited in its capacity as Investment Manager and Distributor. Nothing in this communication is intended to or should be construed as advice. This communication does not constitute an offer or a recommendation to sell or purchase any investment. It does not form part of any contract for the sale or purchase of any investment. The performance data does not take into account the commissions and costs incurred on the issue and redemption of units. Deductions for charges and expenses are not made uniformly throughout the life of the investment but may be loaded disproportionately at subscription. If you withdraw from an investment up to 90 calendar days after subscribing you may be charged a Trading Fee as set out in the Fund's prospectus. This may impact the amount of money which you will receive and you may not get back the amount invested. The value of an investment and the income from it can fall as well as rise significantly. Some Sub-Funds of the Fund can be subject to increased volatility due to the composition of their respective portfolios. Tax assumptions and reliefs depend upon an investor's particular circumstances and may change if those circumstances or the law change. If you invest through a third party provider you are advised to consult them directly as charges, performance and terms and conditions may differ materially. The Fund is a recognised collective investment scheme for the purpose of promotion into the United Kingdom. Potential investors in the United Kingdom are advised that all, or most, of the protections afforded by the United Kingdom regulatory system will not apply to an investment in the Fund and that compensation will not be available under the United Kingdom Financial Services Compensation Scheme. The Fund is a foreign collective investment scheme registered in the Netherlands with the Authority for the Financial Markets and in Spain with the CNMV with the number 353. A list of distributors is available at www.cnmv.es The Custodian in Spain is BNP PARIBAS SECURITIES SERVICES S.C.A. For sustainability related aspects please access Janushenderson.com. We may record telephone calls for our mutual protection, to improve customer service and for regulatory record keeping purposes. The Janus Henderson Horizon Fund (the "Fund") is a Luxembourg SICAV incorporated on 30 May 1985, managed by Janus Henderson Investors Europe S.A. Issued by Janus Henderson Investors. Janus Henderson Investors is the name under which investment products and services are provided by Janus Henderson Investors International Limited (reg no. 3594615), Janus Henderson Investors UK Limited (reg. no. 906355), Janus Henderson Fund Management UK Limited (reg. no. 2678531), Henderson Equity Partners Limited (reg. no. 2606646), (each registered in England and Wales at 201 Bishopsgate, London EC2M 3AE and regulated by the Financial Conduct Authority) and Janus Henderson Investors Europe S.A. (reg no. B22848 at 2 Rue de Bitbourg, L-1273, Luxembourg and regulated by the Commission de Surveillance du Secteur Financier). Copies of the Fund's prospectus, Key Investor Information Document, articles of incorporation, annual and semi-annual reports are available in English and other local languages as required from www.janushenderson.com. These documents can also be obtained free of cost from the local offices of Janus Henderson Investors: 201 Bishopsgate, London, EC2M 3AE for UK, Swedish and Scandinavian investors; Via Dante 14, 20121 Milan, Italy, for Italian investors and Roemer Visscherstraat 43-45, 1054 EW Amsterdam, The Netherlands for Dutch investors; and the Fund's: Austrian Facilities Agent Raiffeisen Bank International AG, Am Stadtpark 9, A-1030 Vienna; French Facilities Agent BNP Paribas Securities Services, 3, rue d'Antin, F-75002 Paris; German Information Agent Marcard, Stein & Co, Ballindamm 36, 20095 Hamburg; Belgian Financial Service Provider CACEIS Belgium S.A., Avenue du Port 86 C b320, B-1000 Brussels; Spanish Representative Allfunds Bank S.A. Estafeta, 6 Complejo Plaza de la Fuente, La Moraleja, Alcobendas 28109 Madrid; Singapore Representative Janus Henderson Investors (Singapore) Limited, 138 Market Street, #34-03/04 CapitaGreen, Singapore 048946; or Swiss Representative BNP Paribas Securities Services, Paris, Succursale de Zurich, Selnaustrasse 16, 8002 Zurich who are also the Swiss Paying Agent. RBC Investor Services Trust Hong Kong Limited, a subsidiary of the joint venture UK holding company RBC Investor Services Limited, 51/F Central Plaza, 18 Harbour Road, Wanchai, Hong Kong, Tel: +852 2978 5656 is the Fund's Representative in Hong Kong. In Ireland the Facilities Agent is BNP Paribas Fund Administration Services (Ireland) Limited. The summary of Investors Rights is available in English from https://www.janushenderson.com/summary-of-investors-rights-english. Janus Henderson Investors Europe S.A. may decide to terminate the marketing arrangements of this Collective Investment Scheme in accordance with the appropriate regulation. Janus Henderson, Knowledge Shared and Knowledge Labs are trademarks of Janus Henderson Group plc or one of its subsidiaries. © Janus Henderson Group plc.